
How did Stick and Stone help each other?





Name:	
Animal Facts ar	
Cut, sort and glue the sentences in the correct space belo	Ν.
	Facts
Opinions	
I think deer are friendly.	Raccoons are nocturnal animals.
Squirrels can climb trees.	Owls are birds.
I think bears look friendly.	I think the fox is an ugly animal.
I think the beaver's tail looks like a burnt waffle.	Skunks use a spray to protect itself from enemies.

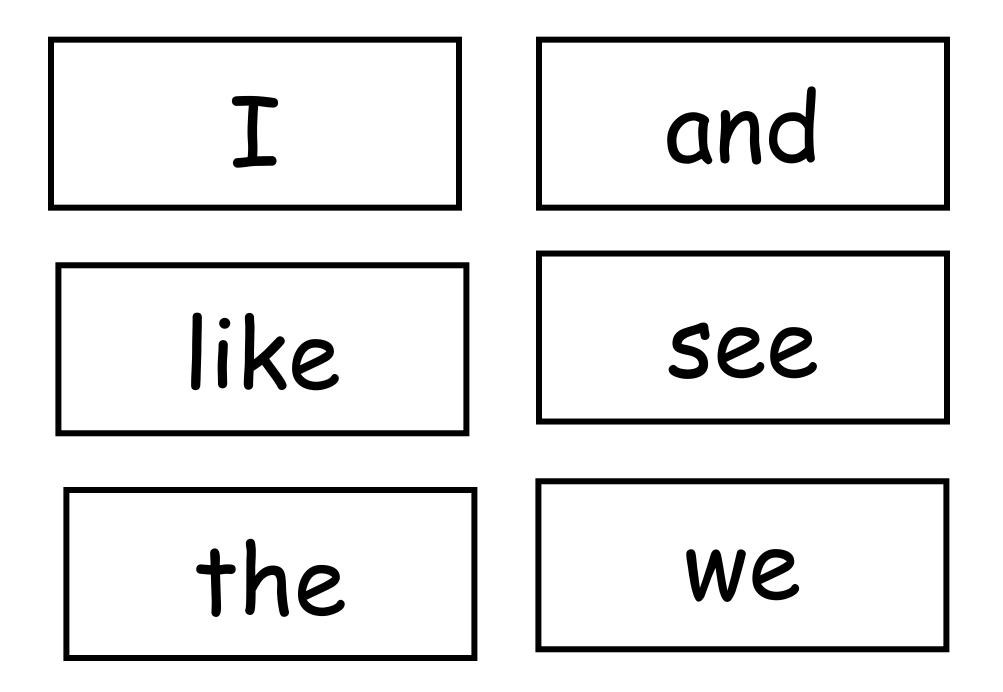
Read the following sentences. If the sentence is a fact, color the box green. If the sentence is an opinion, color the box red.

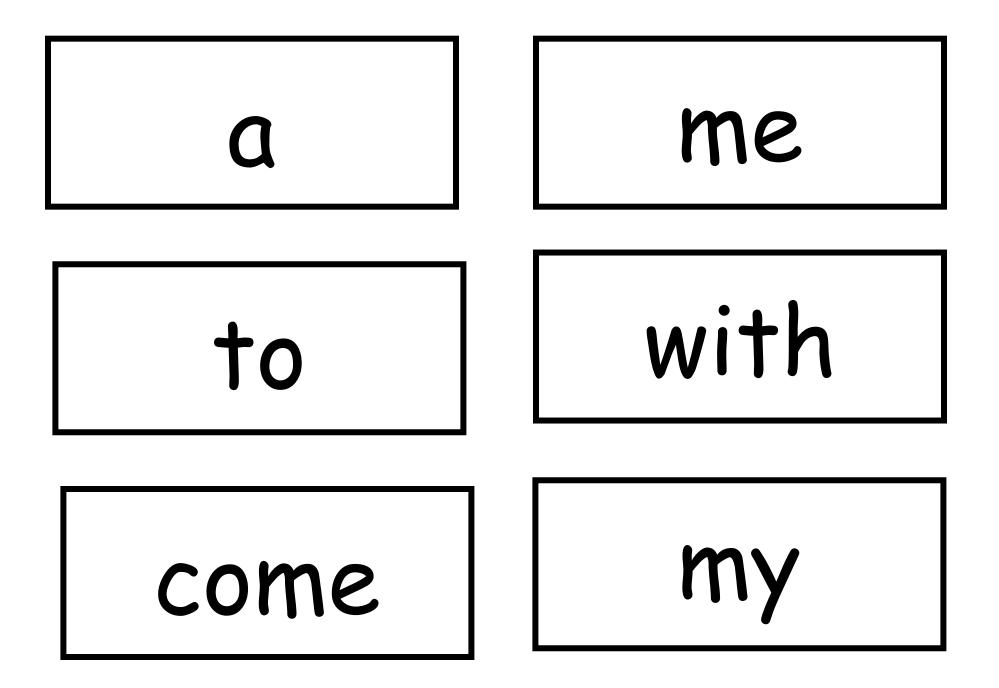
Dolphins live in the water.	Dogs can live inside or outside.	The best kind of pie is strawberry.	Friends care about each other.	Friends play together.
Sticks and Stones care about each other.	Sticks and Stones play together.	Recess is the best thing at school.	We have four seasons.	Kids like to ride bikes.
Birds build nests.	Pizza is the best kind of food.	Everyone lives in a house.	Fire is hot.	You build a snowman when it is cold outside.
You can see stars in the sky.	We see leaves turn colors in the Fall.	The prettiest color in the rainbow is red.	Spiders can build webs.	You can plant seeds in the ground.

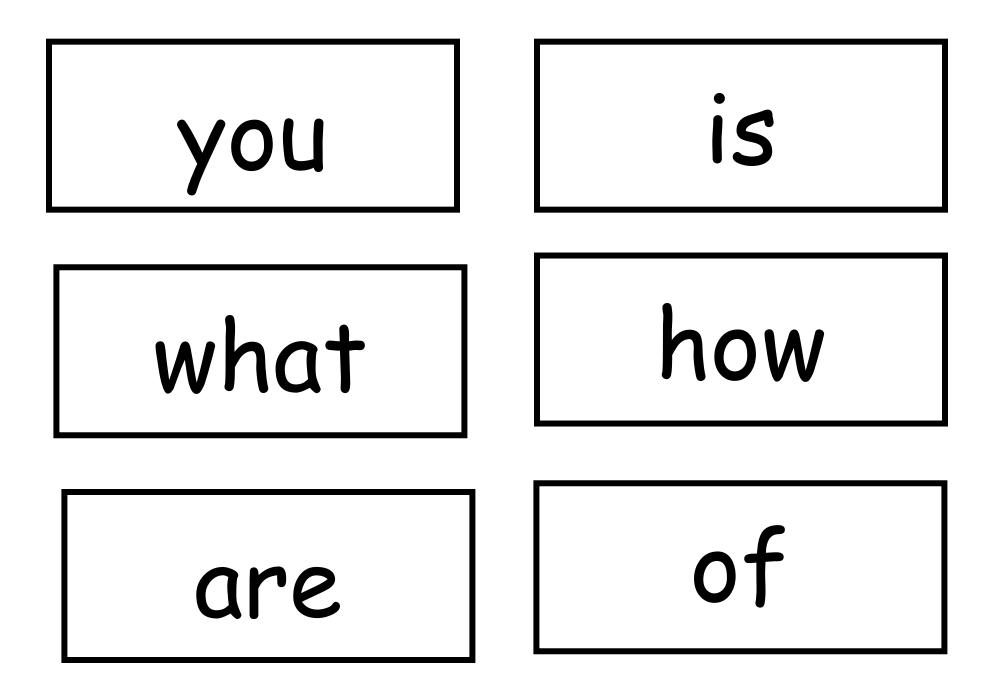
Story Retelling

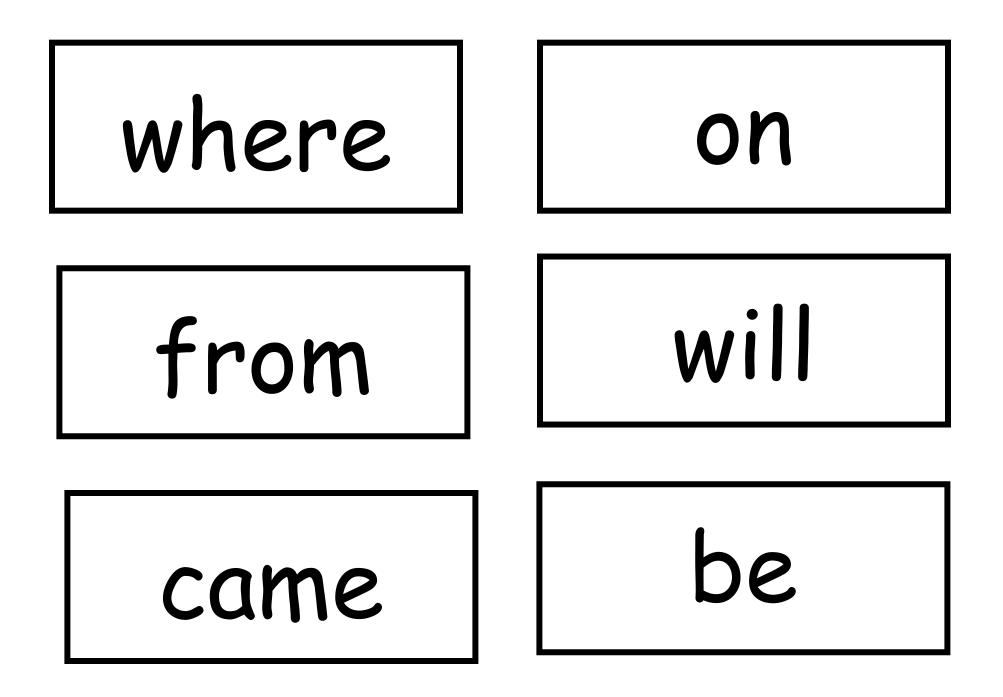
Characters	Setting

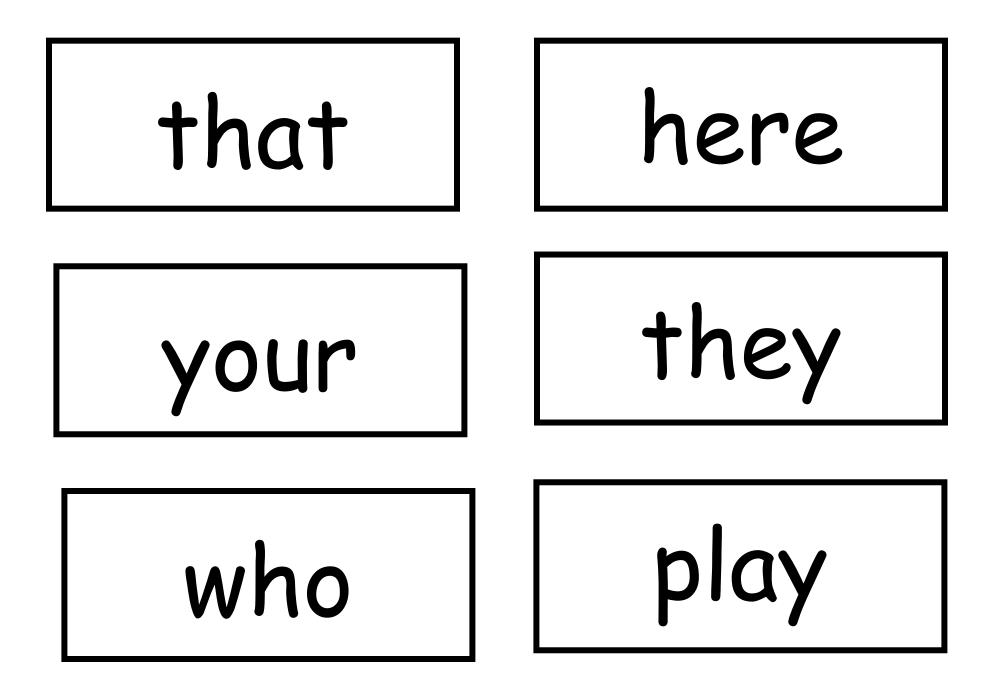
Beginning	Middle	End

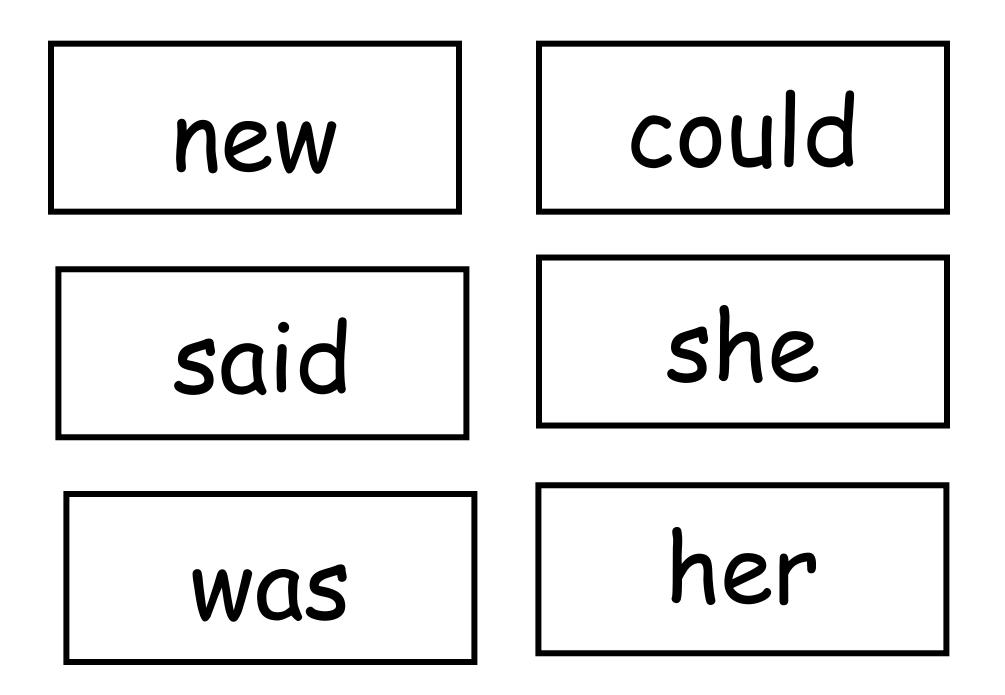


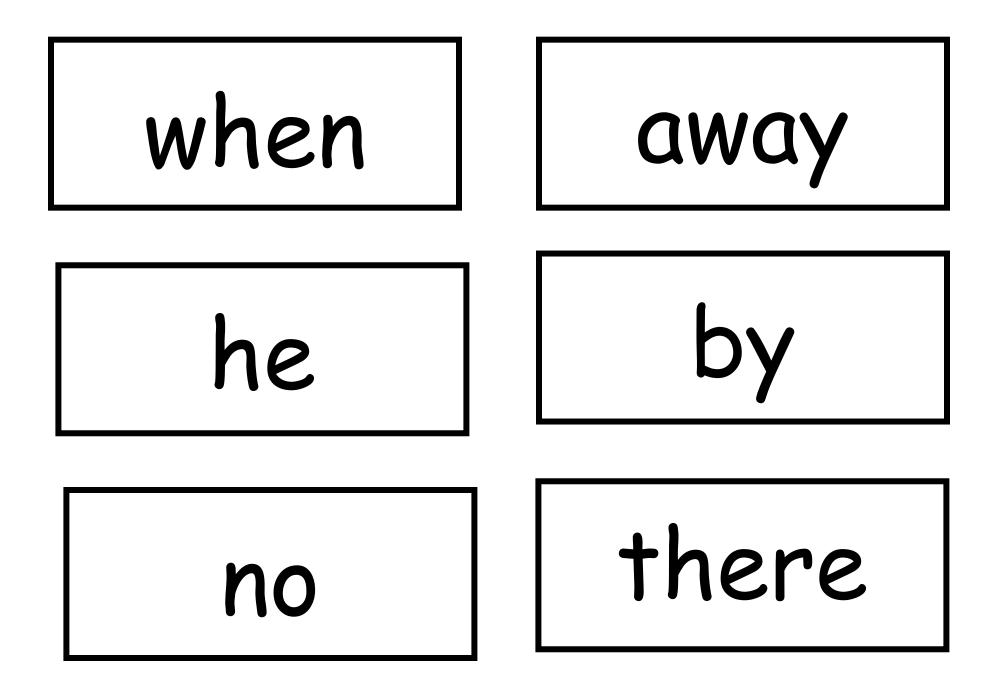


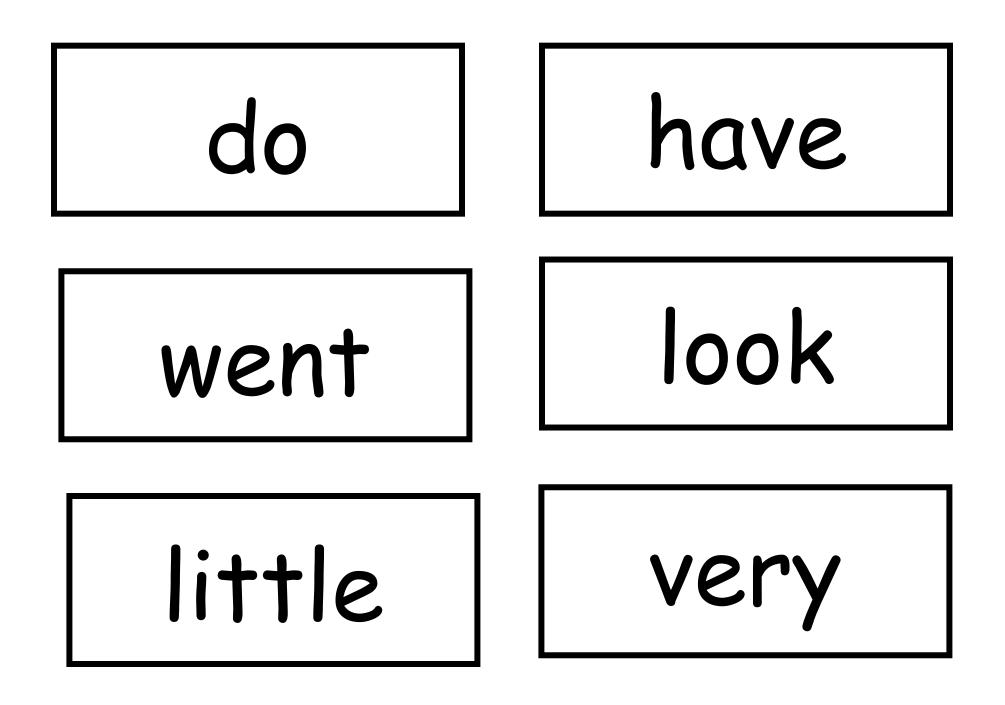


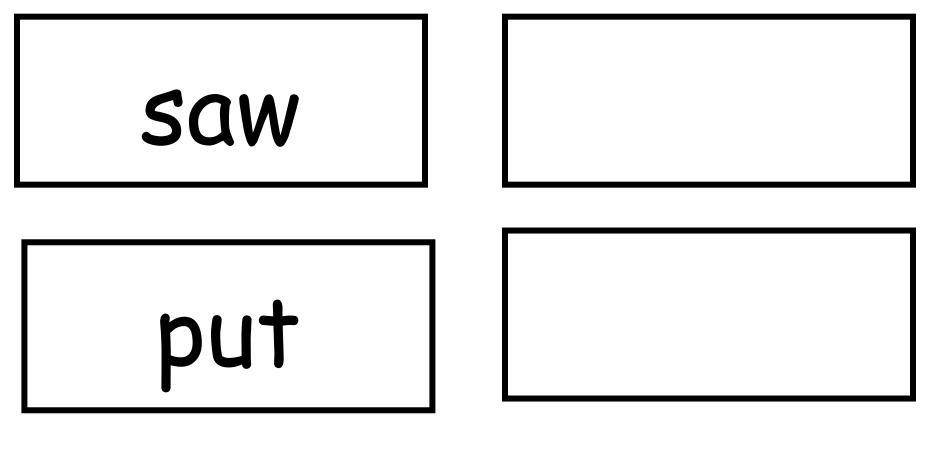














Name

Phonics

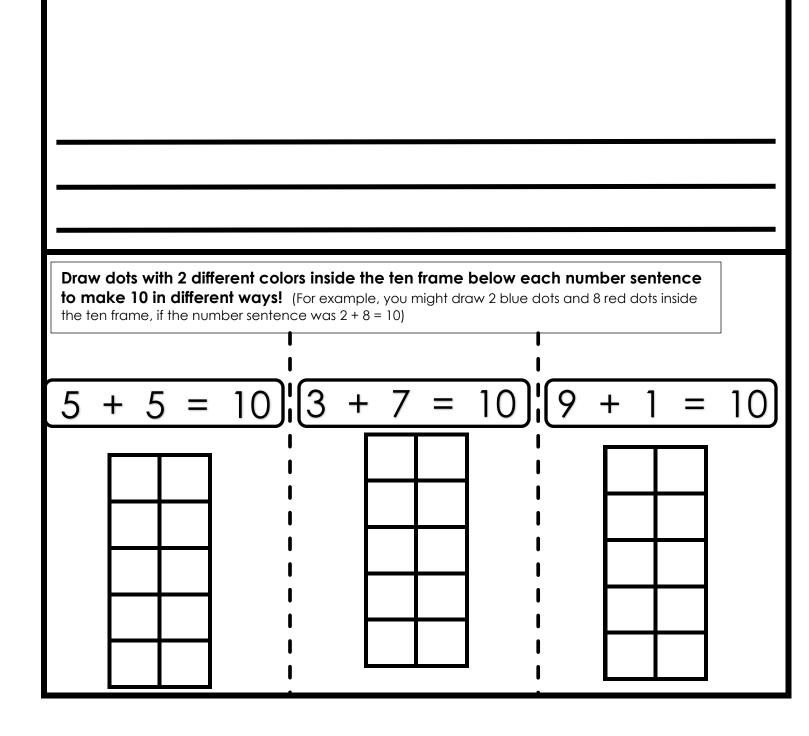
S	۵	+	i	p	n
С	k	e	h	r	m
d	g	0	u		f
b	ai	j	٥۵	ie	ee
Y	Z	W	q	V	X
ue					

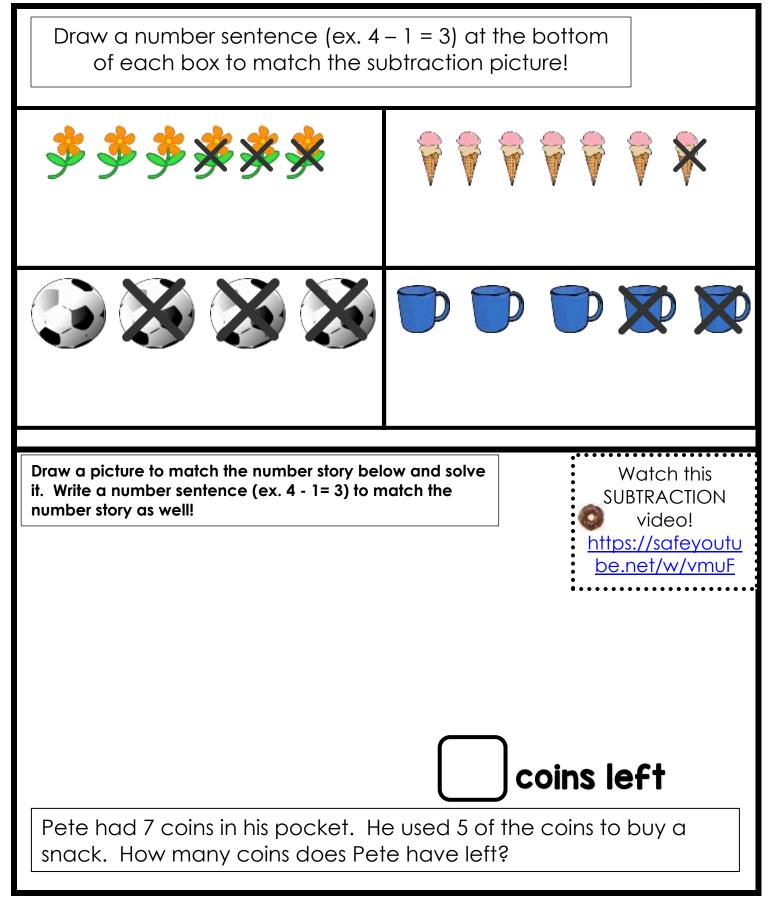
Every school counselor and student assistance counselor is available to support students during this time. Please feel free to reach out to them via email to set up a time to talk. Linn-Mar specific information and resources can be found at https://tinyurl.com/wecareaboutyou

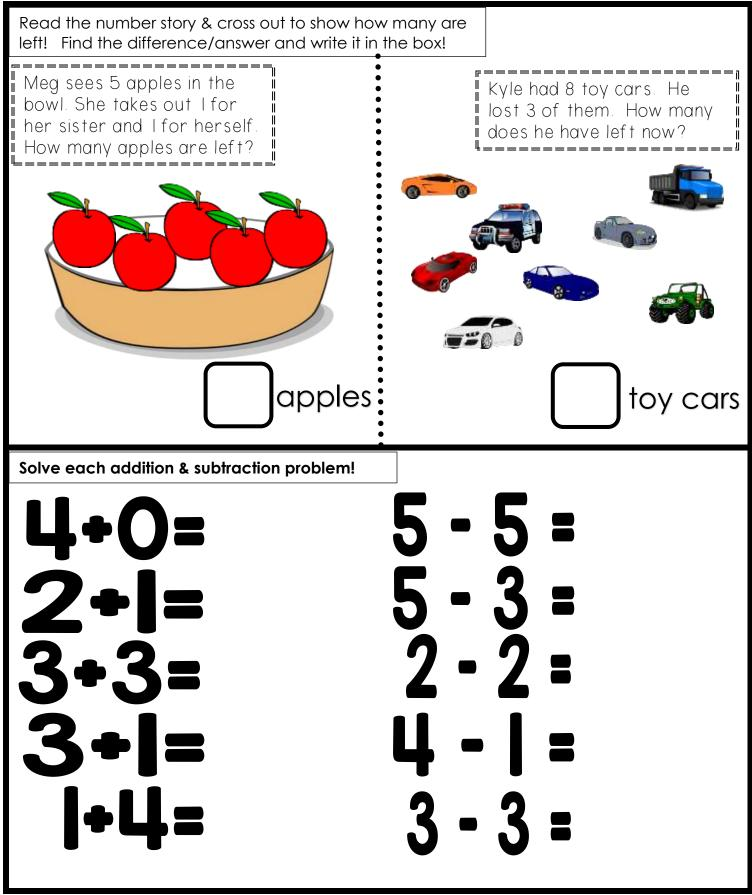
Addition & Subtraction

Write your own addition number story on the lines! Draw pictures to match your story in the space below. Add a number sentence (ex. 4 + 3 = 7) as well!

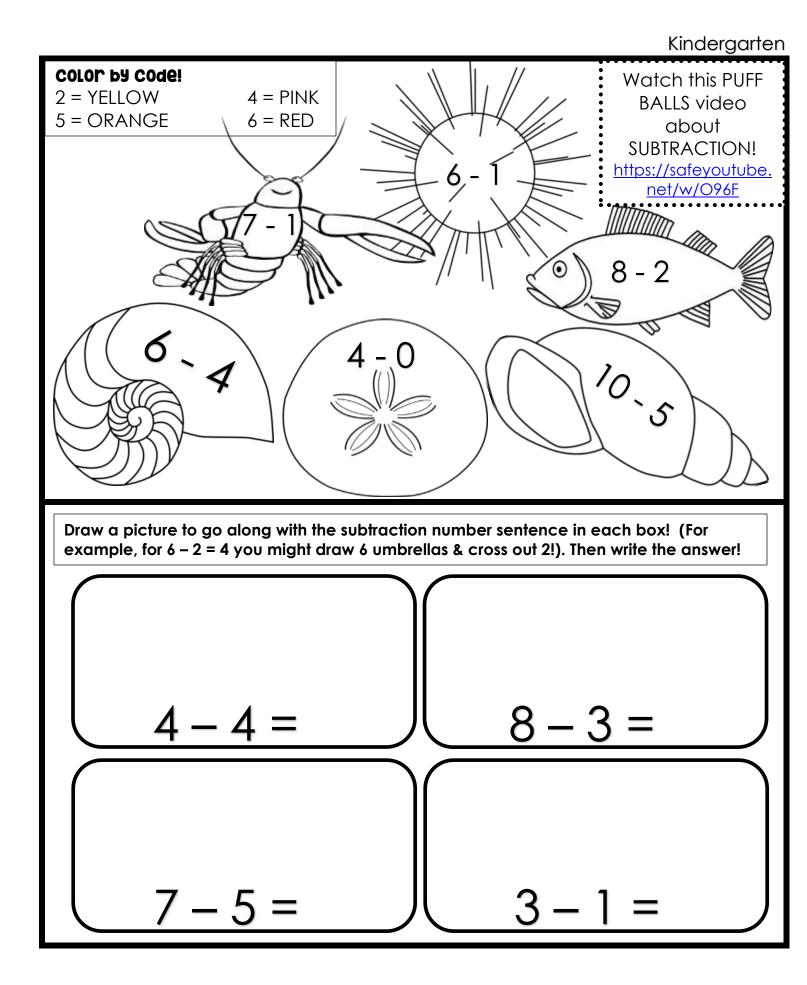








Kindergarten Try these subtraction Write a subtraction number games! story using words and http://www.fun4thebrain.c numbers on the lines below about the fox picture! om/subtraction.html Color in the ovals with subtraction problems that equal the number in the box! One is done for you! There may be more than one right answer! 3 -6 6 5 -3 - 2 6 - 0 2 4 5 - 0 3 6 4 -3 2





Name:	
Date:	

Doctors are important because

				-	-	-	-	-	-	-		-	-	-	-	-		-	-	-		-	-		-	-	-	
	 	-		 -	-	 -	-		-				-		-	-			-	-	-	-	-		-	-		-
	 		_	_																			_	_	_		_	_

	- - - - -
S.	LB
7	A A
\square	L CE

Name:	 	
Date:		

If I were a nurse I would help my patients feel better by

			-	1	-		,	-			•	-				-	1			1						1	
														-				-		-		-		-			
	1		10		11							.11		1		11							1				
			16		 									1					 		 			16		 	

Name:

Community Helpers Word Search

Directions: Look for the community helpers and their equipment in the puzzle below. Use the word bank to help find all of the community helper words. Look up and down and side to side!

Μ	Α	I	L	С	Α	R	R	I	E	R	Α	Н
F	D	U	S	к	Y	S	С	R	A	Ρ	Ε	R
Ρ	0	L	I	С	Е	0	F	F	I	С	Ε	R
S	С	U	С	В	0	Ε	В	I	S	Н	н	U
н	Т	0	К	U	S	Т	Α	М	Ρ	A	Ε	L
н	0	S	Ε	I	S	К	D	A	N	R	L	Е
S	R	В	Α	L	С	Н	G	S	Α	D	Μ	Т
S	н	0	Т	D	A	Y	Ε	Р	I	Н	Е	Т
н	Α	Μ	Μ	Ε	R	S	Т	E	L	A	Т	Ε
Ι	0	F	I	R	Ε	F	I	G	Н	Т	Ε	R

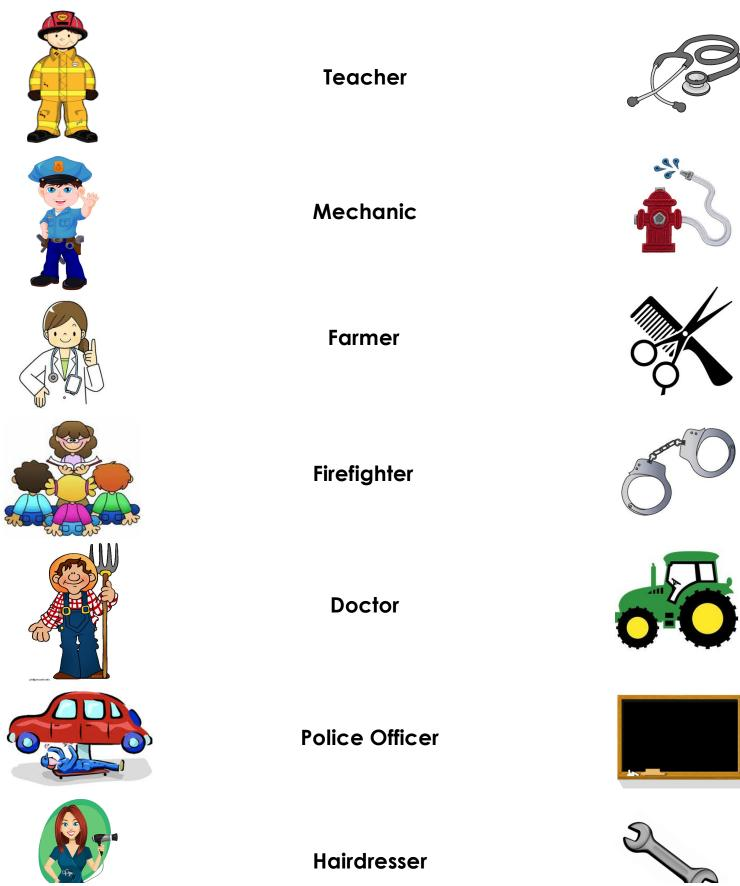
police officer firefighter doctor hose letter hard hat shot mail carrier skyscraper builder stamp badge nail hammer



Name:

Match the Job to the Tools

Draw a line to match each community helper with their job title and then with the tools they use.



Throwing & Tossing Challenges and Games

How to throw: Watch these short videos to make sure you are throwing correctly. Overhand Throw Skill Demonstration Underhand Throw Skill Demonstration Blended, K-2nd Grades K-2nd plastic bag toss and catch challenge part 1 - self-toss and catch Toss and Catch Challenges - Individual toss and catch challenges Basket Throwing Game - Underhand Throwing Move up toss challenge - Underhand Throwing Overhand sock ball challenge- Fun indoor challenge game - overhand throw See what it's like to throw while visually impaired - overhand throwing

3rd-5th Grades

- <u>3rd-5th plastic bag toss and catch challenge part 1</u> self-toss and catch
- Toss and Catch Challenges Individual toss and catch challenges
- Make it, take it- work on underhand target throwing using a basket and paper plates at various distances
- Land it underhand target throwing
- Overhand sock ball challenge- Fun indoor challenge game overhand throw
- See what it's like to throw while visually impaired overhand throwing

Timer for Games: Great one minute timer

Kindergarten Music Lesson Plan-May 26-29, 2020

National Standard Focus-Connect

MU:Cn.11.0.Ka

Demonstrate understanding of relationships between music and the other arts, other disciplines, varied contexts, and daily life.

I Can Statements:

I Can understand and appreciate the historical context of Memorial Day.

I Can listen to and appreciate the march "Yankee Doodle"

I Can understand and appreciate the lyrics and message in "Memorial Day Poppy Song"

Activity:

- 1. Students will watch a video of Mrs. Hopkins discussing Memorial Day and Patriotic Music.
- 2. Students will march and gallop to the tune "Yankee Doodle"
- 3. Students will learn a new song called, "Memorial Day Poppy Song" and hear a brief story of the red poppies.
- 4. Students will be invited to share their learning with their families!



What Is My Child Learning?

Your child is learning how to calm down and choose something quiet to do to make waiting easier.

Why Is This Important?

Children who have good waiting skills tend to do better at school and have better social skills than those who do not.

Vocabulary

Practice these words with your child before or during the lesson:

- Wait: to stay in one place until an expected event happens, or not do something until something else happens
- Impatient: not willing or able to wait calmly
- Excited: very eager and happy about something

After the Lesson

Work with your child to complete the lesson Home Link.

Daily Practice

Try doing these activities with your child to help reinforce what they've learned:

- Have your child draw a picture of a time when they had a strong feeling. They can write the name of the feeling on their picture or dictate a sentence about the event to you.
- Listen to "The Calm-Down Song."
- Play the Move or Wait Brain Builder at home.

Create a Second Step Account

- 1. Go to www.secondstep.org
- 2. Under New Users, click "Create Account"
- 3. Complete the required fields
- 4. Add Program Activation Key: SSPK FAMI LY70

The Second Step Family Resources (individually or together, the "Resource") are for educational use only by parents, families, and teachers with students currently learning online due to the impact of COVID-19. Each Resource has been created by Committee for Children, and all intellectual property and other property rights, including copyright, are owned and controlled by Committee for Children. Your use of a Resource does not create any ownership interest or other rights in the Resource or any of its contents or elements. Neither the Resource nor its contents or elements may be copied, performed, modified, distributed, downloaded, posted, or shared with or given to or sold to anyone else or used for any noneducational purpose. Additional terms and conditions may apply, as indicated for a particular resource.

© Committee for Children 2020

Second Step is a registered trademark of Committee for Children

